

Design surface-mounted letterbox GRIMM - polished stainless steel | Stainless steel, ground | Surface-mounted

Product number 562-AP-1-VA



Product description

Design letterbox GRIMM® - A masterpiece of letterbox manufacturing

The ^{GRIMM®} designer letterbox is the perfect eye-catcher for any entrance area. With clear lines and a no-frills design, this letterbox is impressive across the board. Developed with over 21 years of experience in letterbox construction, the ^{GRIMM®} combines the best of our DESIGNER and ^{GOETHE®} collections. The flush-mounted look of the DESIGNER letterbox meets state-of-the-art locking technology and optimum weather protection, as found in the GOETHE® ^{collection}.

The GRIMM® letterbox is not only a visual highlight, but also at the forefront in terms of functionality and quality. Thanks to the innovative push-key lock, the letterbox can be operated easily and conveniently with one hand. Open the door with one push and close the door without using a key. The lock is optimally protected from the weather. The letterbox also features an intelligent removal system: the door opens from top to bottom, ensuring that the mail remains securely in the box and cannot fall towards you. Mail is also conveniently inserted from the front, with high-quality axle dampers ensuring that the flap closes gently. The GRIMM is particularly unique thanks to its double box system: the surface-mounted body made of polished V2A stainless steel (#########) is installed first, while the cover can be inserted once the installation work is complete. The offset cover also offers optimum protection against rain and other environmental influences.

Thanks to the DIN/EN 13724 standard, the GRIMM is ideal for large letters in C4 format, which can be inserted without creasing. The GRIMM® letterbox impresses with its durable quality, timeless design and sophisticated functionality.

- High-quality letterbox made entirely of stainless steel for surface mounting.
- Front panel made of 2 mm stainless steel V2A 1.4301, polished.
- Quality production Made in Germany by Briefkasten Manufaktur Lippe.
- Innovative push-key lock including 2 keys with key number, convenient locking without key, optimally protected from the weather.
- The removal door with opening limiter opens from top to bottom to prevent mail from falling towards you.
- Front mail slot with high-quality axle dampers for very quiet mail insertion.
- DIN/EN 13724-compliant letterbox, insertion size (3.5 cm x 32.5 cm) for C4 landscape even large letters remain intact. Additional stainless steel removal protection integrated.
- Optimum weather protection thanks to offset cover.
- Optional name labelling approx. 15-20 mm high.
- Optional house number lettering approx. 70-80mm high.
- Double box system: Ideal for surface mounting. The cover can be easily installed once the construction work is complete.
- Surface-mounted box made of 2mm stainless steel V2A 1.4301, polished.

Important information:

To achieve optimum water protection for your mail, the letterbox or letterbox system should be located under a canopy if possible.



The mail is only protected from water if it is fully inserted in the box and the flap is closed. Mail that is not fully inserted allows moisture and dirt to enter the letterbox. This system is protected against the ingress of water in accordance with DIN EN 13724. Water ingress is not a reason for complaint.

Product properties

Series GRIMM

Material Stainless steel V2A 1.4301, Stainless steel 1.4016 (non-rusting magnetic stainless steel)

House number House number as laser engraving

Name labelling Laser-engraved
Removal of mail On the front
Number of boxes with 1 letterbox

Surface/colour Brushed, RAL 9007 grey aluminium

Boxes by volume Large > 16 litres **Mounting type** Flush-mounted

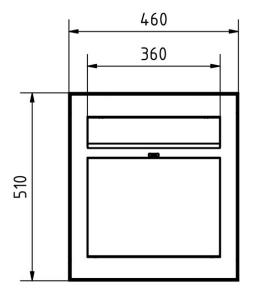
Dimensions

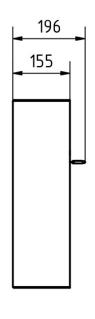
Height of single box in mm 460,0 410,0 Width of single box in mm Capacity in litres 26.0 Height of letterbox slot in mm 35,0 Width of letter slot in mm 325,0 Height of letterbox in mm 510,0 Width of letterbox system in mm 460,0 Depth in mm 150,0 Weight in kg

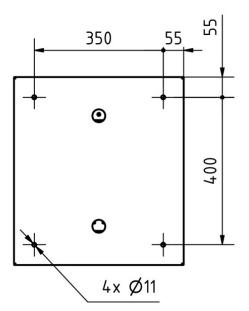
Delivery condition Delivery is assembled



Drawing









More images





